

CPU Architecture Overview

Varun Sampath CIS 565 Spring 2012

Objectives

- Performance tricks of a modern CPU
 - Pipelining
 - Branch Prediction
 - Superscalar
 - Out-of-Order (OoO) Execution
 - Memory Hierarchy
 - Vector Operations
 - SMT
 - Multicore

What is a CPU anyways?

- Execute instructions
- Now so much more
 - Interface to main memory (DRAM)
 - I/O functionality
- Composed of transistors

Instructions

• Examples: arithmetic, memory, control flow

add r3,r4 -> r4
load [r4] -> r7
jz end

• Given a compiled program, minimize $\frac{cycles}{instruction} \times \frac{seconds}{cycle}$

- CPI (cycles per instruction) & clock period

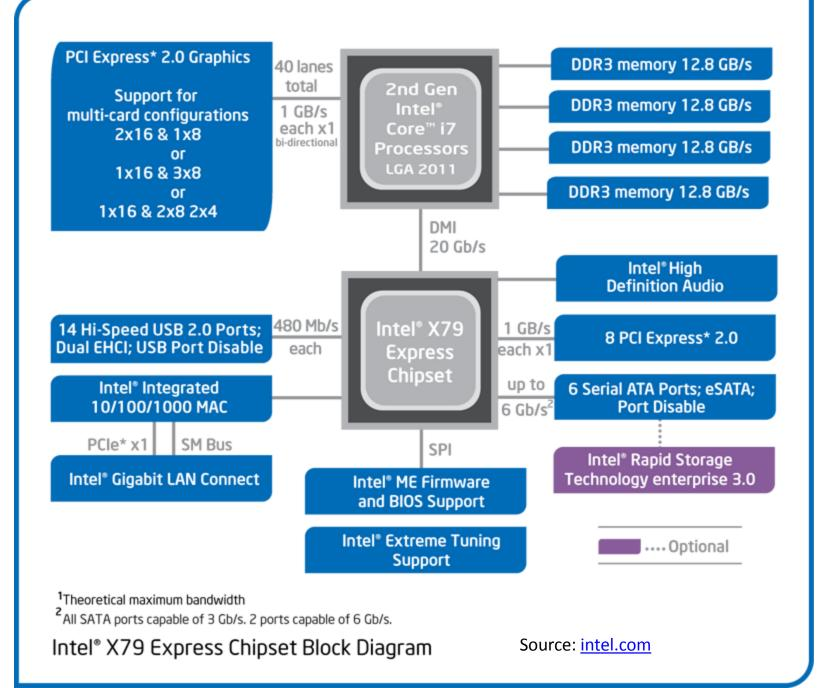
Reducing one term may increase the other

Desktop Programs

- Lightly threaded
- Lots of branches
- Lots of memory accesses

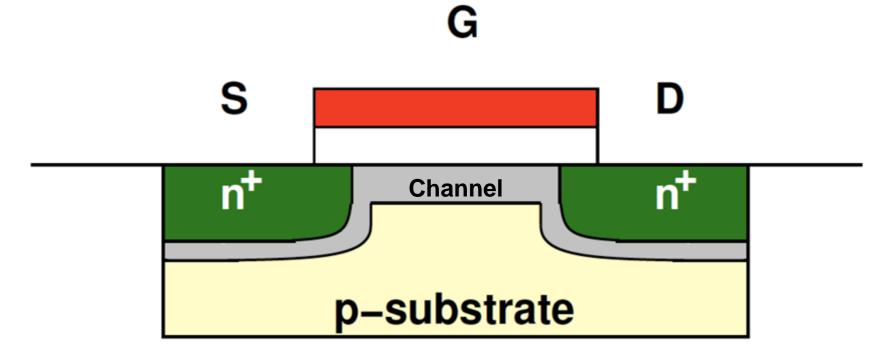
	vim	ls
Conditional branches	13.6%	12.5%
Memory accesses	45.7%	45.7%
Vector instructions	1.1%	0.2%


Profiled with psrun on ENIAC



What is a Transistor?

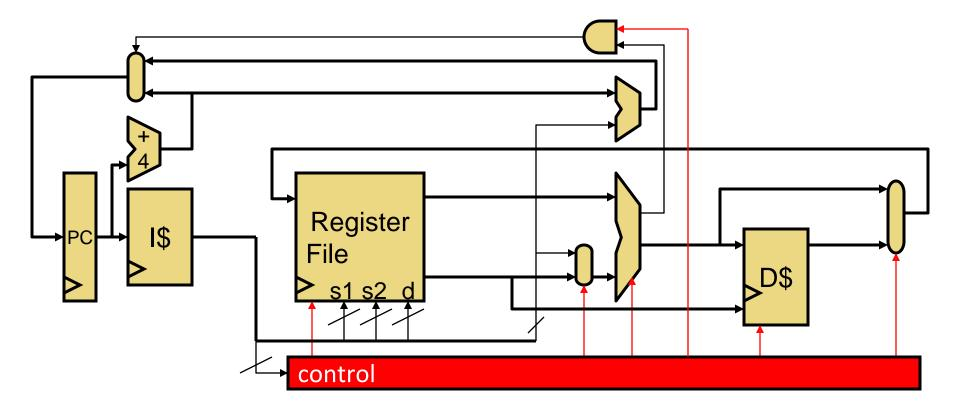
- Approximation: a voltage-controlled switch
- Typical channel lengths (for 2012): 22-32nm



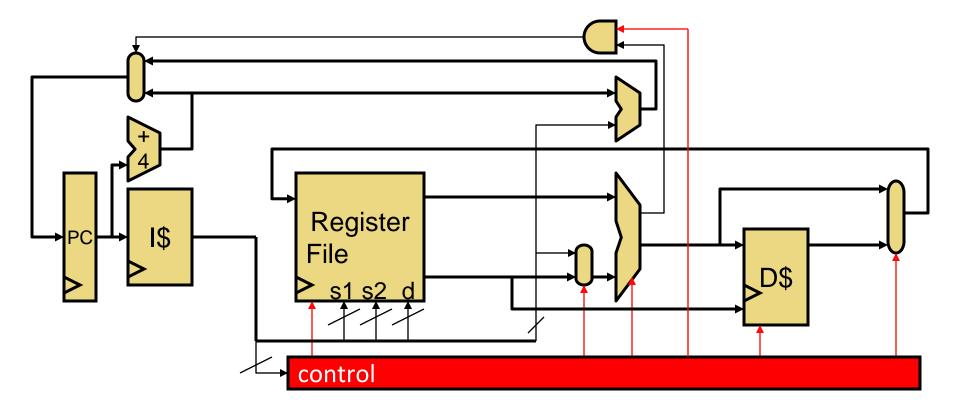


Intel Core i7 3960X (Codename Sandy Bridge-E) – 2.27B transistors, Total Size 435mm² Source: www.lostcircuits.com

A Simple CPU Core

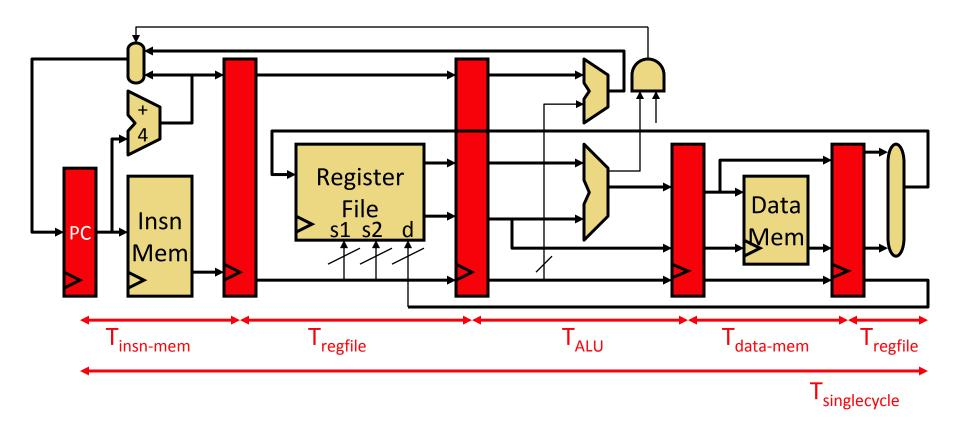


A Simple CPU Core



Fetch \rightarrow Decode \rightarrow Execute \rightarrow Memory \rightarrow Writeback

Pipelining



Pipelining

- Capitalize on instruction-level parallelism (ILP)
- + Significantly reduced clock period
- Slight latency & area increase (pipeline latches)
- ? Dependent instructions
- ? Branches
- Alleged Pipeline Lengths:
 - Core 2: 14 stages
 - Pentium 4 (Prescott): > 20 stages
 - Sandy Bridge: in between

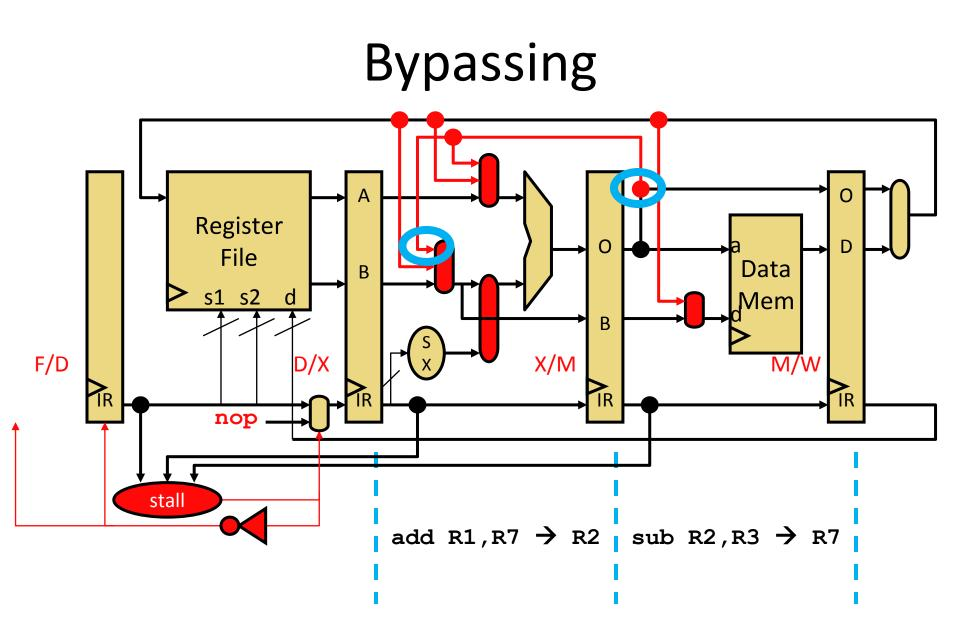


Image: Penn CIS501

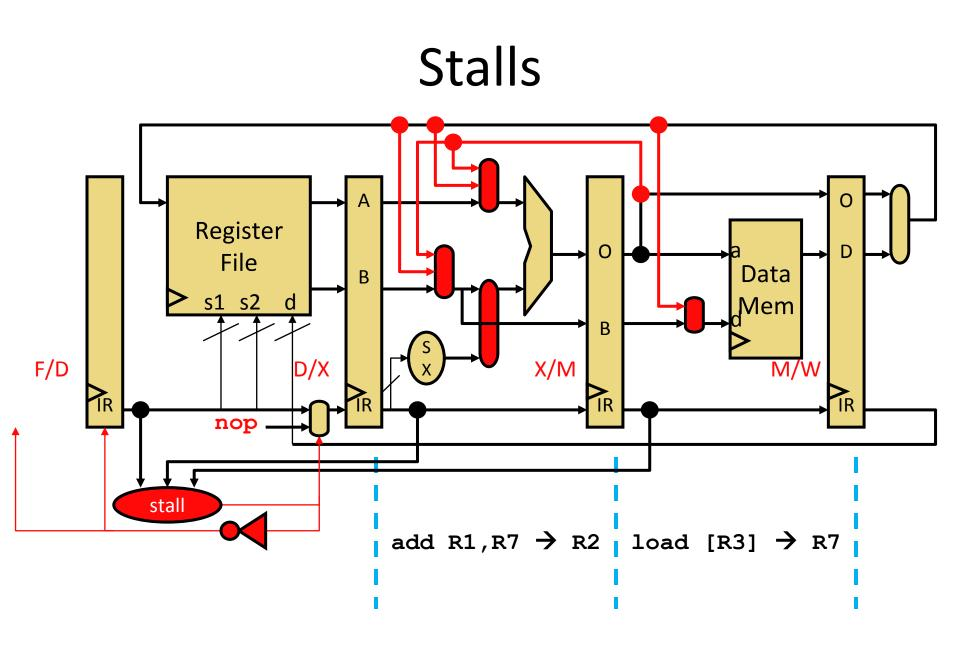


Image: Penn CIS501

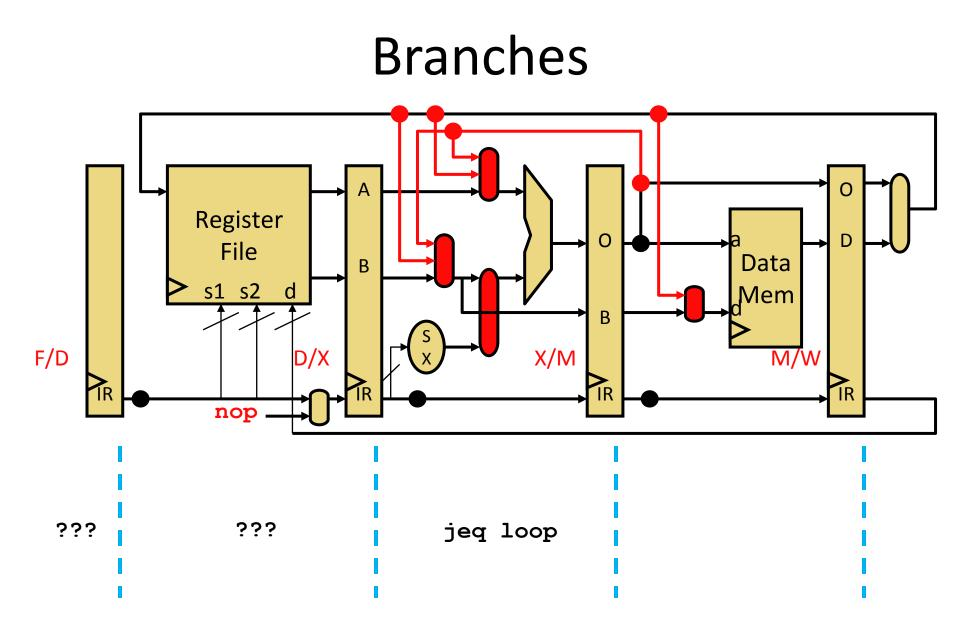


Image: Penn CIS501

Branch Prediction

- Guess what instruction comes next
- Based off branch history
- Example: two-level predictor with global history
 - Maintain history table of all outcomes for M successive branches
 - Compare with past N results (history register)
 - Sandy Bridge employs 32-bit history register

Branch Prediction

- + Modern predictors > 90% accuracy
 - Raise performance and energy efficiency (why?)
- Area increase
- Potential fetch stage latency increase

Another option: Predication

• Replace branches with conditional instructions

; if (r1==0) r3=r2

cmoveq r1, r2 -> r3

+ Avoids branch predictor

 \odot Avoids area penalty, misprediction penalty

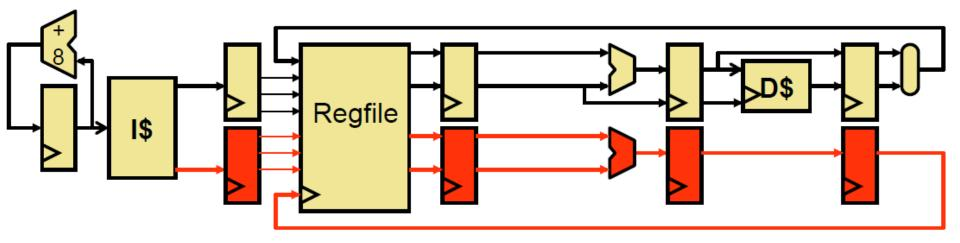
Avoids branch predictor

 \circ Introduces unnecessary <code>nop</code> if predictable branch

• GPUs also use predication

Improving IPC

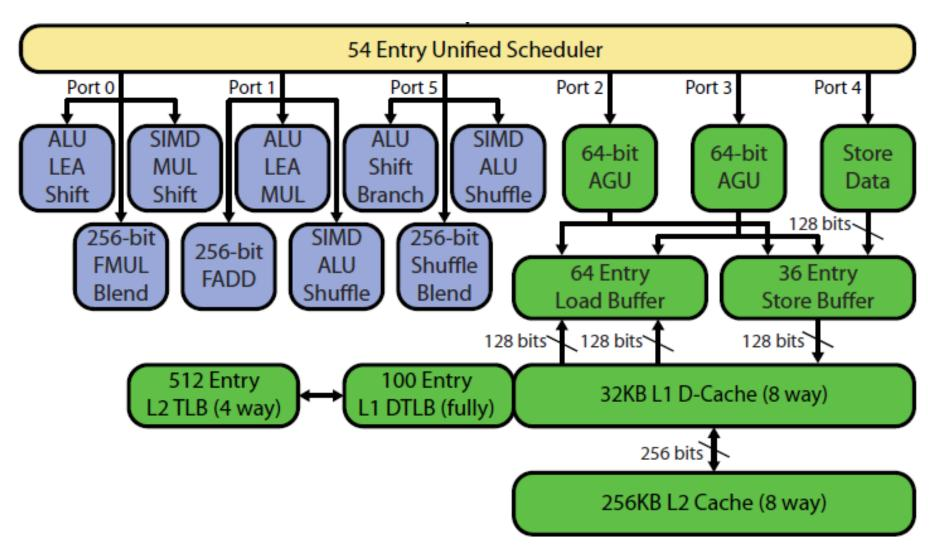
- IPC (instructions/cycle) bottlenecked at 1 instruction / clock
- Superscalar increase pipeline width



Superscalar

- + Peak IPC now at N (for N-way superscalar)
 - \odot Branching and scheduling impede this
 - \circ Need some more tricks to get closer to peak (next)
- Area increase
 - Doubling execution resources
 - \odot Bypass network grows at N^2
 - Need more register & memory bandwidth

Superscalar in Sandy Bridge



Scheduling

- Consider instructions:
 - xor r1,r2 -> r3
 add r3,r4 -> r4
 sub r5,r2 -> r3
 addi r3,1 -> r1
- xor and add are dependent (Read-After-Write, RAW)
- sub and addi are dependent (RAW)
- xor and sub are *not* (Write-After-Write, WAW)

Register Renaming

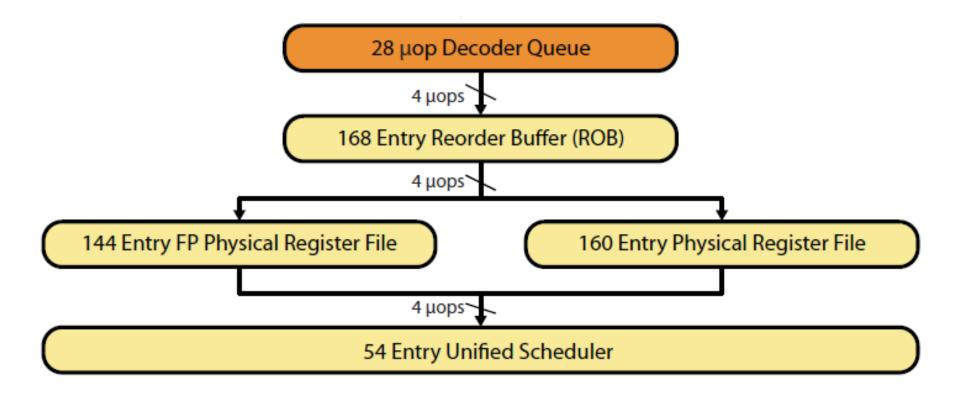
- How about this instead:
 - xor p1,p2 -> p6
 add p6,p4 -> p7
 sub p5,p2 -> p8
 addi p8,1 -> p9
- xor and sub can now execute in parallel

Out-of-Order Execution

- Reordering instructions to maximize throughput
- Fetch → Decode → Rename → Dispatch → Issue
 → Register-Read → Execute → Memory →
 Writeback → Commit
- Reorder Buffer (ROB)
 - Keeps track of status for in-flight instructions
- Physical Register File (PRF)
- Issue Queue/Scheduler

Chooses next instruction(s) to execute

OoO in Sandy Bridge



Out-of-Order Execution

- + Brings IPC much closer to ideal
- Area increase
- Energy increase
- Modern Desktop/Mobile In-order CPUs
 - Intel Atom
 - ARM Cortex-A8 (Apple A4, TI OMAP 3)
 - Qualcomm Scorpion
- Modern Desktop/Mobile OoO CPUs
 - Intel Pentium Pro and onwards
 - ARM Cortex-A9 (Apple A5, NV Tegra 2/3, TI OMAP 4)
 - Qualcomm Krait

Memory Hierarchy

- Memory: the larger it gets, the slower it gets
- Rough numbers:

	Latency	Bandwidth	Size
SRAM (L1, L2, L3)	1-2ns	200GBps	1-20MB
DRAM (memory)	70ns	20GBps	1-20GB
Flash (disk)	70-90µs	200MBps	100-1000GB
HDD (disk)	10ms	1-150MBps	500-3000GB

SRAM & DRAM latency, and DRAM bandwidth for Sandy Bridge from Lostcircuits

Flash and HDD latencies from AnandTech

Flash and HDD bandwidth from AnandTech Bench

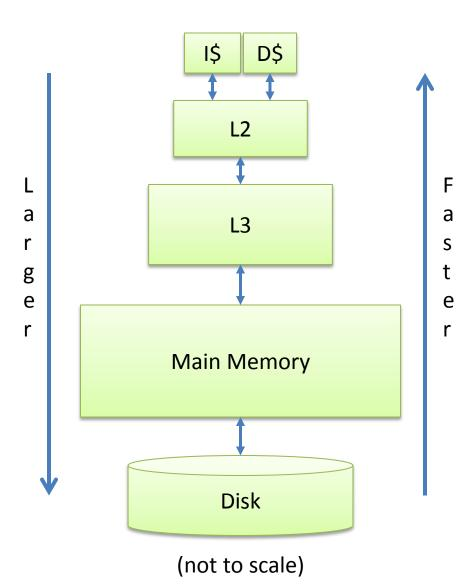
SRAM bandwidth guesstimated.


Caching

- Keep data you need close
- Exploit:
 - Temporal locality
 - Chunk just used likely to be used again soon
 - Spatial locality
 - Next chunk to use is likely close to previous

Cache Hierarchy

- Hardware-managed
 - L1 Instruction/Data caches
 - L2 unified cache
 - L3 unified cache
- Software-managed
 - Main memory
 - Disk





Intel Core i7 3960X – 15MB L3 (25% of die). 4-channel Memory Controller, 51.2GB/s total Source: www.lostcircuits.com

Some Memory Hierarchy Design Choices

- Banking
 - Avoid multi-porting
- Coherency
- Memory Controller
 - Multiple channels for bandwidth

Parallelism in the CPU

- Covered Instruction-Level (ILP) extraction
 - Superscalar
 - Out-of-order
- Data-Level Parallelism (DLP)
 - Vectors
- Thread-Level Parallelism (TLP)
 - Simultaneous Multithreading (SMT)
 - Multicore

Vectors Motivation

for (int i = 0; i < N; i++) A[i] = B[i] + C[i];</pre>

CPU Data-level Parallelism

- Single Instruction Multiple Data (SIMD)
 - Let's make the execution unit (ALU) really wide
 - Let's make the registers really wide too

Vector Operations in x86

- SSE2
 - 4-wide packed float and packed integer instructions
 - Intel Pentium 4 onwards
 - AMD Athlon 64 onwards
- AVX
 - 8-wide packed float and packed integer instructions
 - Intel Sandy Bridge
 - AMD Bulldozer

Thread-Level Parallelism

- Thread Composition
 - Instruction streams
 - Private PC, registers, stack
 - Shared globals, heap
- Created and destroyed by programmer
- Scheduled by programmer or by OS

Simultaneous Multithreading

- Instructions can be issued from multiple threads
- Requires partitioning of ROB, other buffers
- + Minimal hardware duplication
- + More scheduling freedom for OoO
- Cache and execution resource contention can reduce single-threaded performance

Multicore

- Replicate full pipeline
- Sandy Bridge-E: 6 cores
- + Full cores, no resource sharing other than lastlevel cache
- + Easier way to take advantage of Moore's Law
- Utilization

Locks, Coherence, and Consistency

- **Problem**: multiple threads reading/writing to same data
- A solution: Locks
 - Implement with test-and-set, load-link/storeconditional instructions
- **Problem**: Who has the correct data?
- A solution: cache coherency protocol
- **Problem**: What is the correct data?
- A solution: memory consistency model

Conclusions

- CPU optimized for sequential programming
 - Pipelines, branch prediction, superscalar, OoO
 - Reduce execution time with high clock speeds and high utilization
- Slow memory is a constant problem
- Parallelism
 - Sandy Bridge-E great for 6-12 active threads
 - How about 12,000?

References

- Milo Martin, Penn CIS501 Fall 2011 <u>http://www.seas.upenn.edu/~cis501</u>
- David Kanter, "Intel's Sandy Bridge Microarchitecture." 9/25/10. <u>http://www.realworldtech.com/page.cfm?Articlel</u> <u>D=RWT091810191937</u>
- Agner Fog, "The microarchitecture of Intel, AMD and VIA CPUs." 6/8/2011. <u>http://www.agner.org/optimize/microarchitectur</u> <u>e.pdf</u>

Bibliography

- Jon Stokes' articles introducing pipelining: <u>1</u>, <u>2</u>
- CMOV discussion on Mozilla mailing list
- Herb Sutter, "The Free Lunch Is Over: A Fundamental Turn Toward Concurrency in Software." <u>link</u>